







Morgan Stanley Virtual China New Economy Summit

JANUARY 2021



Disclaimer

This presentation contains information about BOC Aviation Limited ("BOC Aviation"), current as at the date hereof or as at such earlier date as may be specified herein. This document does not constitute or form part of and should not be construed as, an offer to sell or issue or the solicitation of an offer to buy or acquire securities of BOC Aviation or any of its subsidiaries or affiliates or any other person in any jurisdiction or an inducement to enter into investment activity and does not constitute marketing material in connection with any such securities.

Certain of the information contained in this document has not been independently verified and no representation or warranty, expressed or implied, is made as to, and no reliance should be placed on, the information or opinions contained herein or in any verbal or written communication made in connection with this presentation. The information set out herein may be subject to revision and may change materially. BOC Aviation is not under any obligation to keep current the information contained in this document and any opinions expressed in it are subject to change without notice.

No part of this document, nor the fact of its distribution, should form the basis of, or be relied on in connection with, any contract or commitment or investment decision whatsoever. No representation, warranty or undertaking, express or implied, is made as to, and no reliance should be placed on, the fairness, accuracy, completeness or correctness of the information or the opinions contained herein. Neither BOC Aviation nor any of its affiliates, advisors, agents or representatives including directors, officers and employees shall have any liability whatsoever (in negligence or otherwise) for any loss howsoever arising from any use of this document or its contents or otherwise arising in connection with this document. This document is highly confidential and is being given solely for your information and for your use and may not be shared, copied, reproduced or redistributed to any other person in any manner.

This document may contain "forward-looking statements", which include all statements other than statements of historical facts, including, without limitation, any statements preceded by, followed by or that include the words "will", "would", "aimed", "will likely result", "is likely", "are likely", "believe", "expected to", "will continue", "will achieve", "anticipate", "estimate", "estimate", "estimating", "intend", "plan", "contemplate", "seek to", "seeking to", "trying to", "trying to", "future", "objective", "goal", "project", "should", "can", "could", "may", "will pursue" or similar expressions or the negative thereof. Such forward-looking statements involve known and unknown risks, uncertainties and other important factors beyond BOC Aviation's control that could cause the actual results, performance or achievements of BOC Aviation to be materially different from future results, performance or achievements expressed or implied by such forward-looking statements. Neither BOC Aviation nor any of its affiliates, agents, advisors or representatives (including directors, officers and employees) intends or has any duty or obligation to supplement, amend, update or revise any of the forward-looking statements contained in this document.

Any securities or strategies mentioned herein (if any) may not be suitable for all investors. Recipients of this document are required to make their own independent investigation and appraisal of the business and financial condition of BOC Aviation and/or any other relevant person, and any tax, legal, accounting and economic considerations that may be relevant. This document contains data sourced from and the views of independent third parties. In replicating such data in this document, BOC Aviation does not make any representation, whether express or implied, as to the accuracy of such data. The replication of any views in this document should not be treated as an indication that BOC Aviation agrees with or concurs with such views.



2020 Overview



- **553 aircraft** owned, managed and on order¹
- 3.5 years² average fleet age; 8.6 years² average remaining lease term
- •99.6% aircraft utilization rate



- RCF of US\$3.5 billion from Bank of China increased from US\$2 billion and maturity extended to 20263
- Total available liquidity in excess of US\$5 billion



- **54** aircraft deliveries in 2020
- 102 lease commitments signed in 2020
- 100% of aircraft scheduled for delivery before 2023 placed



- A- by S&P Global Ratings
- A- by Fitch Ratings



- Committed to purchase 77
- aircraft in the PLB market
- **52** aircraft orders cancelled



EXPERIENCED
MANAGEMENT AND
OWNERSHIP

- Experienced management
- **team** successfully managed through multiple cycles
- Bank of China provides ongoing support

A resilient performance in a challenging environment

All data as at 31 December 2020 unless otherwise indicated Notes:

- Includes all commitments to purchase aircraft including those where an airline customer has the right to
 acquire the relevant aircraft on delivery
- Weighted by net book value of owned fleet
- 3. Announced on 3 December 2020

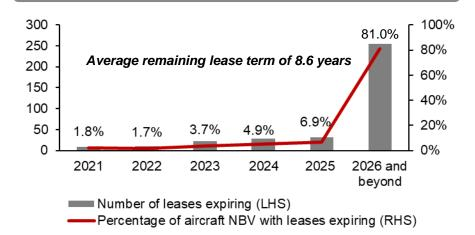


Proactive Strategy

New business generation in 2020

- Expansion of globally diverse customer base: added business in Asia, Europe and the Americas
- New capital expenditure committed is equivalent to approximately 40% of end-2019 aircraft net book value¹

Well-dispersed lease expiries²



Updated guidance

- FY2020E net profit after tax ("NPAT") is expected to be 25% and 30% lower than FY2019 NPAT of US\$702 million, due to higher levels of provisions for doubtful debts and aircraft impairments
- Core leasing business continues to perform well

All data as at 31 December 2020 unless otherwise indicated Notes:

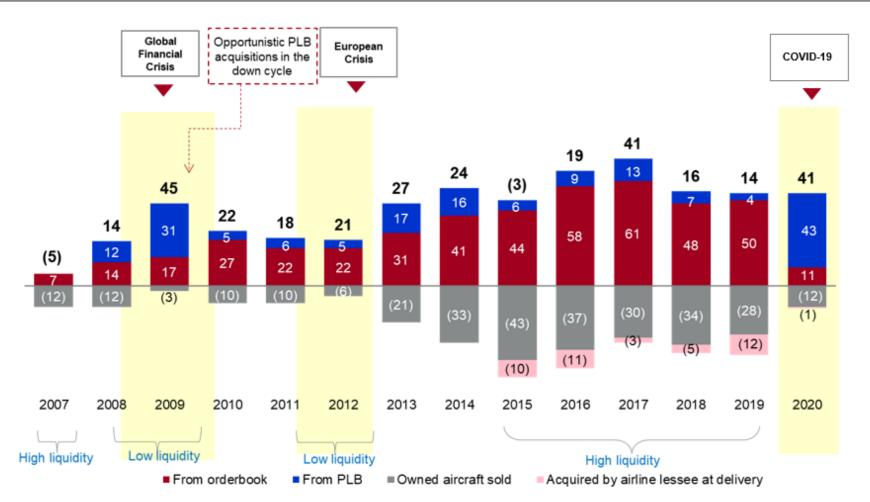


^{1.} As at 30 June 2020

Owned aircraft with lease expiring in each calendar year, weighted by net book value, excluding one
aircraft off lease and including aircraft on leases classified as finance leases. The aircraft off lease has
been committed for lease as at 31 December 2020

How We Invest

Number of aircraft delivered, purchased and sold





Popular and Fuel-Efficient Fleet

Our aircraft portfolio

Aircraft type	Owned aircraft	Managed aircraft	Aircraft on order ¹	Total
Airbus A320CEO family	112	15	0	127
Airbus A320NEO family	68	0	58	126
Airbus A330CEO family	12	3	0	15
Airbus A330NEO family	4	0	2	6
Airbus A350 family	9	0	0	9
Boeing 737NG family	80	15	0	95
Boeing 737 MAX family	24	0	70	94
Boeing 777-300ER	24	4	3	31
Boeing 777-300	0	1	0	1
Boeing 787 family	20	1	22	43
Freighters	5	1	0	6
Total	358	40	155	553

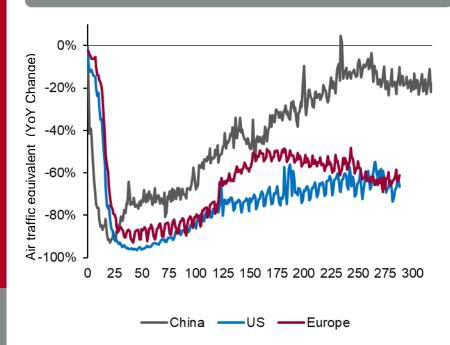
All data as at 31 December 2020 Note:



Includes all commitments to purchase aircraft including those where an airline customer has the right to
acquire the relevant aircraft on delivery

Air Traffic Recovery

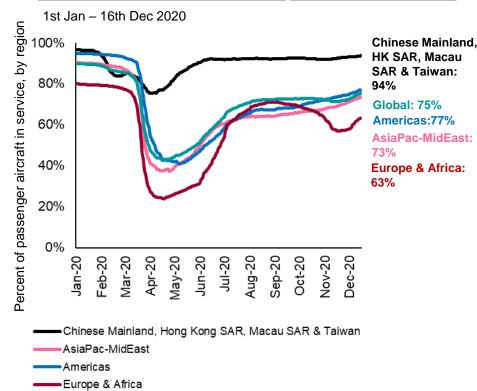
Passenger traffic is up from 2Q2020 lows



Day (Day 0 for each region: China 23-Jan-20, US & Europe 1-Mar-20)

Sources: China MoT (Air Pax YoY) TravelSky (Traffic YoY), TSA (Throughput YoY), Eurocontrol (Flights YoY)

...with China the template for expected global recovery



Notes: Includes 737, 747, 757, 767, 777, 787, A320, A330, A350 and A380 aircraft

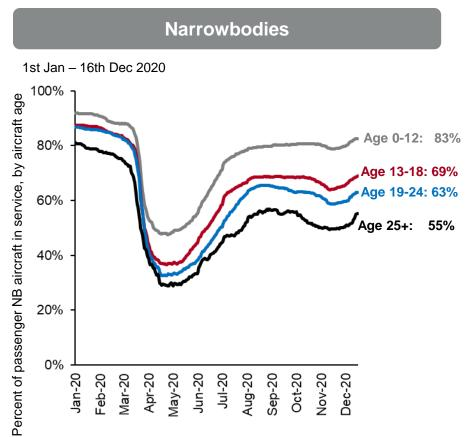
families

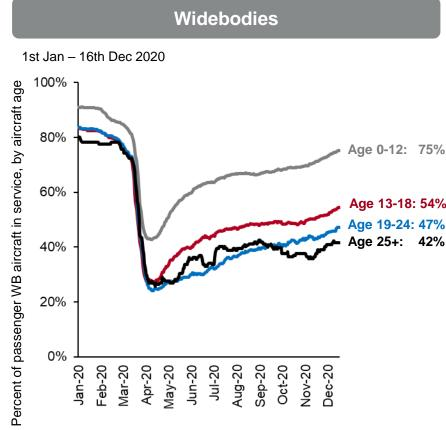
Global

Source: Cirium fleet data, BOC Aviation analysis



Rising Utilisation Rates for Younger Narrowbody Aircraft





BOC Aviation fleet has an average age of 3.5 years and most aircraft less than 10 years old

Sources: Cirium fleet data, BOC Aviation analysis



Conclusion

- 1 Asset quality remains best in class
- 2 Proactive investment strategy focuses on in-demand aircraft
- Resculpted orderbook: committed to purchase 77 aircraft in the PLB market and cancelled 52 aircraft orders
- RCF from Bank of China increased from US\$2 billion to US\$3.5 billion and maturity extended to 2026, lifting total available liquidity to more than US\$5 billion at year end
- 5 Strong operating cashflows from 1H 2020 sustained into 2H 2020
- 6 Active support from Bank of China
- Maintained strong credit ratings of A-, one of the highest in the industry

Successfully navigating our way through the COVID-19 environment



APPENDICES



BOC Aviation – Who Are We?

- Largest aircraft operating lessor based in Asia
- Top 5 globally
- Bank of China owns 70%



INDUSTRY LEADING AIRCRAFT LESSOR

- 15% average ROE since2007
- A- by S&P Global Ratings
- A- by Fitch Ratings

- Consistently profitable since inception in 1993
- US\$4.7 billion of cumulative profits since inception



27TH YEAR OF PROFITABILITY



TOTAL ASSETS OF US\$22.6 BILLION

- US\$17.3 billion in aircraft net book value¹
- 553 aircraft²
- 155 aircraft on order³

Industry leader with best in class financial performance

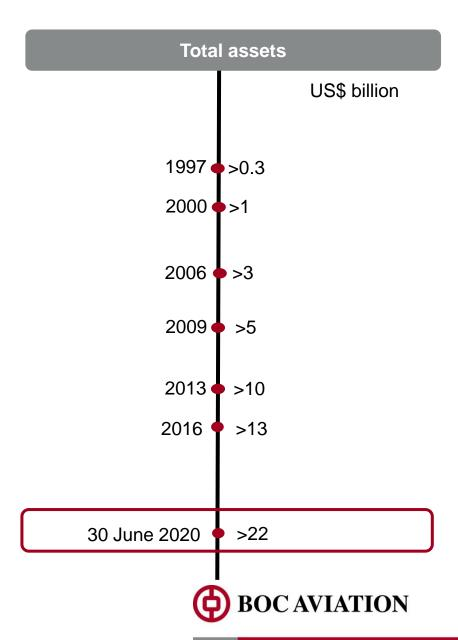
All data as at 30 June 2020 unless otherwise indicated Notes:

- 1. Excludes aircraft on leases classified as finance leases
- 2. Includes owned, managed and aircraft on order as at 31 December 2020
- 3. Includes all commitments to purchase aircraft including those where an airline customer has the right to acquire the relevant aircraft on delivery as at 31 December 2020



The BOC Aviation Journey





All data as at the end of the relevant period

Globally Diverse Management Team



Robert Martin

Managing Director &
Chief Executive
Officer



Zhang Xiaolu Vice-Chairman & Deputy Managing Director



Steven Townend

Deputy Managing

Director & Chief

Financial Officer



David Walton

Deputy Managing

Director & Chief

Operating Officer



Deng Lei
Chief Commercial
Officer (Asia Pacific
& the Middle East)



Paul Kent Chief Commercial Officer (Europe, Americas, Africa)

- 33 years of banking and leasing experience
- Managing Director since July 1998
- 30 years of banking experience In charge of Risk Management, Market Research, Board Secretariat and Corporate Affairs

departments

- 29 years of banking and leasing experience In charge of Finance, Treasury, Tax, Investor Relations and Settlement
- 34 years of legal, aviation finance and leasing experience In charge of Procurement, all operations and related

departments

e banking
experience
In charge of
revenue activities
all for Asia Pacific
and Middle East

22 years of

25 years of aircraft finance and leasing experience In charge of revenue activities for Europe, Americas and Africa

Nationality		*3			*3	
Years of experience	33	30	29	34	22	25

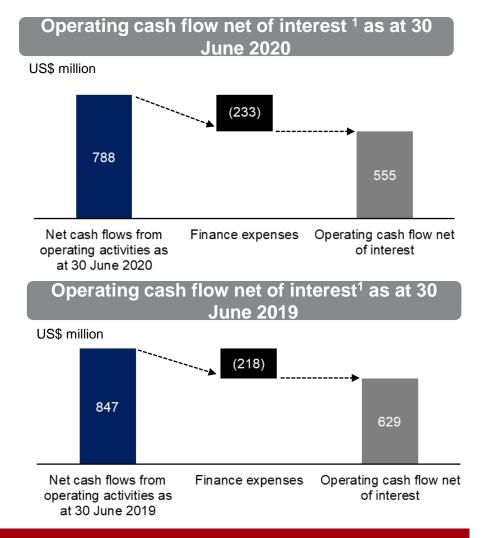
Highly experienced senior management team that has successfully led the Company through multiple cycles



Robust Operating Cash Flow Net of Interest

Operating cash flow net of interest¹

- 1H 2020 operating cash flows net of interest remained robust despite challenging operating environment
- Down 12% compared with 1H 2019
- The incremental investment in 43 purchase-and-leaseback aircraft that delivered in 2020 will further enhance cash flows



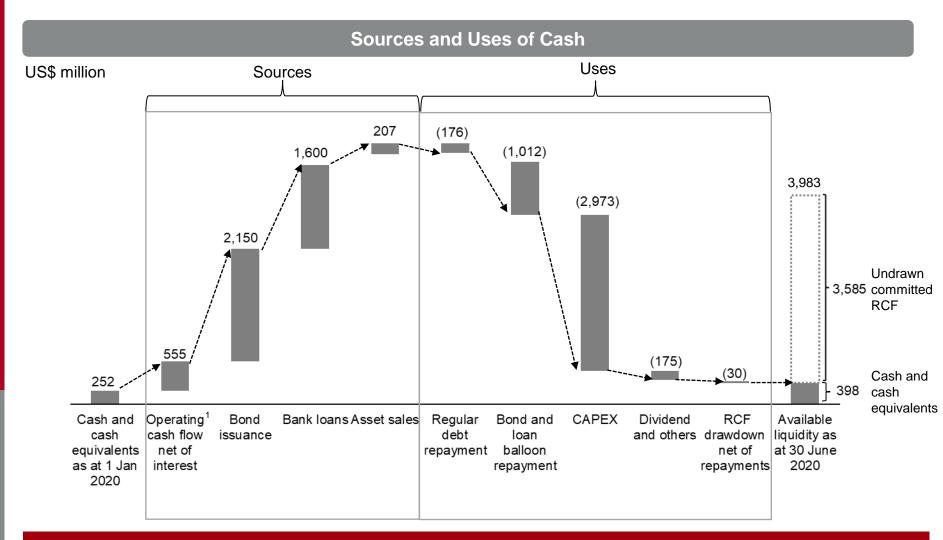
Operating cash flow net of interest is significantly positive

All data as at 30 June 2020 unless otherwise indicated Note:



Calculated as net cash flows from operating activities less finance expenses

Diverse Funding Channels Utilised in First Half



Debt funding markets were supportive of our investment activities in 1H 2020


All data as at 30 June 2020

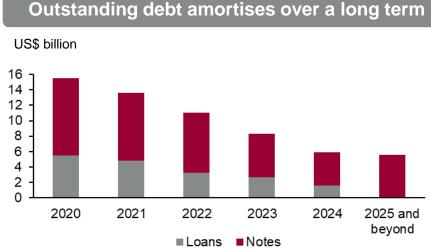
Note:

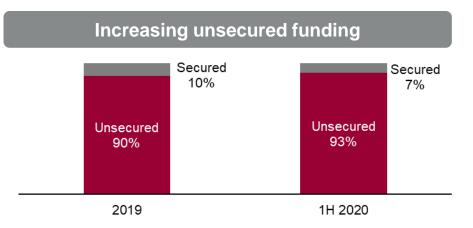
1. Calculated as net cash flows from operating activities less finance expenses

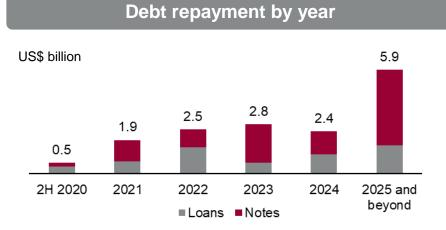


Flexible Capital Structure and Ample Backstop Liquidity









Total liquidity in excess of US\$5 billion as at 31 December 2020

All data as at 30 June 2020 unless otherwise indicated Notes:

- Drawn debt only
- ECA refers to debt guaranteed by the export credit agencies of France, Germany, the United Kingdom or the United States



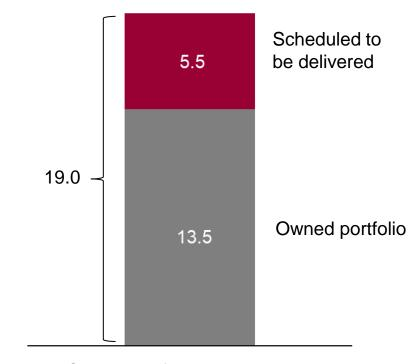
New Investments Drive Growing Committed Lease Revenues

Resculpted orderbook to match demand¹

- Committed to purchase 97 aircraft
 - 87 placed on long-term leases
- Delivered 54 aircraft in 2020
- Resculpted orderbook, including cancellation of 52 aircraft on order
- Placed all aircraft scheduled for delivery prior to 2023

Committed future lease revenues of US\$19 billion

US\$ billion



Committed future lease revenues

De-risking orders scheduled for delivery in 2021 and 2022

All data as at 30 June 2020 unless otherwise indicated Note:

1. As at 31 December 2020





www.bocaviation.com